# DATA SHEET

# PM-5600


### Timer box switch





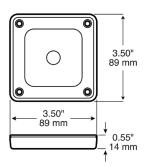
#### **Images**



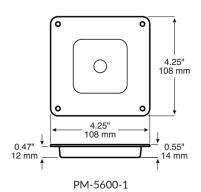




#### **Dimensions**



PM-5600





# **Specifications**

**Functions:** Timer box switch

Dual voltage 12/24V - 10A maximum load Voltage:

9-32Vdc Operating range:

> Must be used in conjuction with a 10amp fuse Fuse:

> > for circuit protection

IP68, suitable for installation inside or outside IP rating:

vehicle

Mounts with 4 screws Mounting:

> PM-5600: surface mount PM-5600-1: recessed mount

Leads: 200mm input & output cables terminated with

0.180 bullet connectors and receptacles

Warranty: 3 years

The 5600 timer box unit provides flexible Features:

switching of LED lighting via a sealed membrane

A single push energises the lighting circuit for 30 minutes; the power-on time can be extended in 30 minute increments up to 2 hours duration by

further button pushes.

Lights flash briefly with each button push to

indicate that command is received.

Lights can turned off at any time by pressing and

holding the button.

The system provides a 2-minute warning of approaching turn-off by dimming the lights

momentarily.

Suitable for use on box-bodied trucks, box vans and reefers. This is a compact and easily-installed product available in surface- and recessed-mount versions, and is designed to handle temperature

variations and high humidity levels.

## Part numbers

PM-5600	Timer box switch, surface mount
PM-5600-1	Timer box switch, recessed mount







