DATA SHEET

PM-707C / 708C / 709C

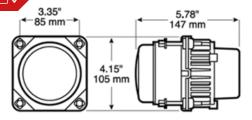
90mm LED headlights



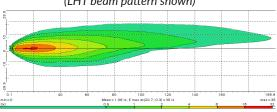









707C-ECE 90mm Headlight Low Beam (LHT beam pattern shown)



708C-ECE / 709C-DOT/ECE 90mm Headlight High Beam



Specifications

90mm LED headlights **Functions:**

Left-hand and right-hand traffic variants

Low beam/high beam versions

LEDs: 5 diodes + 3 additional diodes for position light

Certifications: ECE Reg 10

ECE Reg 112 Class B:

E6-112R-010539 - low beam, left-hand traffic (LHT) E6-112R-010522 - low beam, right-hand traffic (RHT)

E6-112R-010821 - high beam

E6-7R-020821 - position light for high beam DOT compliant (PM-707C-DOT & PM-709C-DOT/ECE)

Voltage: Multi-voltage 9-32Vdc

IP rating: **IP68**

Operating temperature:

-30°C to +65°C

Industry standard 4-point mounting with 85mm centres Mounting:

Wiring: PM-707C & PM-708C variants:

40cm long co-extruded

Red = power, Black = ground > Terminated in a 2-way

AMP connector

PM-709C

40cm long co-extruded

Red = power, Black = ground> Terminated in a 2-way

AMP connector

White = position ground, Brown = position positive >

Terminated in partially stripped wires

Current draw: 1.460A@13.2V / 0.630A@28V (low beam - LHT)

1.450A@13.2V / 0.620A@28V (low beam - RHT) 1.490A@13.2V / 0.630A@28V (high beam)

1.460A@13.2V / 0.620A@28V (high beam + pos light)

Power rating: 1.460A@13.2V / 0.630A@28V (low beam - LHT)

> 1.450A@13.2V / 0.620A@28V (low beam - RHT) 1.490A@13.2V / 0.630A@28V (high beam)

1.460A@13.2V / 0.620A@28V (high beam + pos light)

Reverse polarity

Yes protection:

Warranty: 3 years



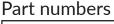
Materials

Outer lens: Polycarbonate, clear, hard coated

PMMA Inner lens:

Aluminium, black E-coat finish Housing:

Front/rear covers Polycarbonate, black



PM-707C-DOT	90mm LED headlight, low beam, DOT/SAE, right- hand traffic
PM-707C-ECE-LHT	90mm LED headlight, low beam, ECE, left-hand traffic
PM-707C-ECE-RHT	90mm LED headlight, low beam, ECE, right-hand traffic
PM-708C-ECE	90mm LED headlight, high beam, ECE
PM-709C-DOT/ECE	90mm LED headlight, high beam with position light, DOT/SAE, ECE





